

Price: IDR1,930

JCI: 3,985

Selamat Sempurna

Sector: Automotive (Neutral)

NOT RATED

Rating momentum*: 🖊

Consensus TP: IDR2,389

TP momentum*: 1

Stifanus Sulistyo

E-mail: stifanus.sulistyo@bahana.co.id Phone: +6221 250 25081 ext. 3611

Radiating growth

Resilience: Consistent double digit EPS growth in the last 5 years

- Our recent company visit to Selamat Sempurna (SMSM), Indonesia's largest domestic manufacturers of filters and radiators for automotive and heavy equipment units (exhibit 6), reveals lower price as its competitive advantage. Filters account for 70-75% of total revenue, followed by radiators at 20-23% with the remaining 2% from other spare parts.
- Exports account for 73% of SMSM's revenues with domestic exposure largest in filters (32% of total filter revenue) and only 3% of radiators are sold domestically. SMSM's biggest export markets are the US (15% of total revenue), Australia (7%) and Singapore (7%).
- The key to SMSM resilience is that 90% of its filters and radiators are sold to the replacement market, which is more resilient versus the OEM market. Testimony to this is SMSM's solid growth record. In 2007-11, the company booked EPS CAGR of 25% on 15% top line CAGR over the same period.
- Going forward, the company aims for 15-20% top line growth, helped by a combination of higher prices and increased volumes, which will be supported by greater efforts from their sales teams in finding new export markets (e.g. participating in various trade expo events around the world).
- On the balance sheet side, SMSM manages their capital mix by raising debt and paying high dividends (90% payout ratio). SMSM has a healthy financial position with 37% net gearing and high profitability as reflected by its 32% ROAE in 2011.

Acquisition of 49% of Hydraxle Perkasa

On 1 May, SMSM signed an agreement to acquire 49% stake in its sister company, Hydraxle Perkasa (HP), for IDR113b (USD12). The acquisition will be funded by debt at 7% rate. HP produces attachments for trucks (dump, tank etc.), of which 80% are sold to the mining industry and the rest to the plantation and construction sectors. In 2011, HP booked net profit of IDR22b, up 101% y-y, and targeting 51% y-y growth to IDR33b in 2012.

Outlook & valuation: Undemanding on 12x 2012 PE & 5% + yield

SMSM has one of the highest dividend yields in the market given the company's generous dividend payout ratio in excess of 90% in the last three years. Assuming the company's estimated 15% growth can filter through to the bottom line, SMSM is currently trading on 2012PE of 12.0x with 7.5% yield. Amid current market volatility, we believe the company's status as a high dividend play can act as a safe haven for investors. Therefore, we expect SMSM to continue its market outperformance (exhibit 4) going forward. Key risks for SMSM would be exposures to foreign exchange fluctuations as well as overseas markets given the current sluggish global economic outlook.

Exhibit 1. Company information				
Market cap (IDRb/USDm)	:	2,779/295		
3M avg.daily t.o.(IDRb/USDm)	:	3.1/0.3		
Bloomberg code		SMSM LL		

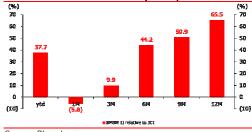
Exhibit 2. Shareholders information

Adrindo Intiperkasa (%)	:	58.1
Management (%)	:	6.0
Free float (%)	:	35.9
Source: Bloomberg		

Exhibit 3. Historical performance 2009 2010 2011 1012 Revenue (IDRb) 1,375 1,562 1,808 425 EBIT (IDRb) 190 228 297 72 Pretax profit 186 205 280 67 Net profit (IDRb) 133 150 201 48 EPS (IDRb) 92 104 140 33 EPS growth (%) 45.2 13.2 33.5 1.2 BVPS (IDR) 377 394 466 503 P/E(x)20.9 18.5 13.8 14.4* P/B(x)5.1 4.9 4.1 3.8 EBIT Margin (%) 13.8 14.6 16.416.9 Net margin (%) 9.7 9.6 11.1 11.4

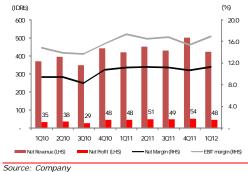
Source: Company, Bahana estimates *Annualized PE

Exhibit 4. Relative share price performance



Source: Bloomberg

Exhibit 5. Revenue & earnings, 1Q10-1Q12



Disclosure: Bahana Securities does and seeks to do business with companies covered in its research reports. Investors should consider this report as only a single factor in making their investment decision.



Exhibit 6. SMSM products range: filters, radiators & attachments



Source: Company



Research: +62 21 250 5081



Harry Su harry.su@bahana.co.id Head of Research Strategy, Telcos, Consumer, Aviation ext 3600 direct: +62 21 250 5735

Teguh Hartanto

teguh.hartanto@bahana.co.id Deputy Head of Research

Banks, Cement

ext 3610





Irwan Budiarto irwan.budiarto@bahana.co.id Research Analyst Oil and Gas ext 3606



Aditya Eka Prakasa aditya.prakasa@bahana.co.id Research Analyst ext 3603



Giovanni Aristo giovanni@bahana.co.id Research Associate ext 3604



Anthony Alexander anthony@bahana.co.id Construction Research Analyst ext 3613

Dealing Room: +62 21 250 5508



Yolanda Sondak yolanda@bahana.co.id Head of Equity Sales and Trading ext 2545



Haselinda Rifman haselinda@bahana.co.id Equity Sales ext 2524



John M. Dasaad aad@bahana.co.id Equity Sales ext 2549

Head Office Graha Niaga, 19th Floor Jl. Jend. Sudirman Kav. 58 Jakarta 12190 Indonesia Tel. 62 21 250 5081 Fax. 62 21 522 6049





leonardo@bahana.co.id Research Analyst Automotive, Plantations, Metal Mining, Heavy Equipment ext 3608

Leonardo Henry Gavaza

Arga Samudro arga@bahana.co.id Economist ext 3602



Salman Fajari Alamsyah salman@bahana.co.id Research Associate ext 3605

Zefanya Angeline zefanya@bahana.co.id Research Associate ext 3612





Property, Toll Road ext 3601 Chandra Widianarka

chandra.widjanarka@bahana.co.id Technical Analyst

ext 3609

Natalia Sutanto

natalia.sutanto@bahana.co.id Research Analyst



ext 3607





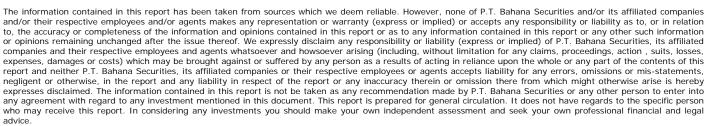
ashish@bahana.co.id Equity Sales ext 2553



PT Bahana Securities

http://www.bahana.co.id

DISCLAIMER







Ashish Agrawal





Tjokro Wongso ro@bahana.co.id Equity Sales tjol ext 2547

Yohanes Adhi Handoko yohanes@bahana.co.id Manager, Surabaya Branch ext 7250

> Surabaya Branch Wisma BII, Ground Floor

JI. Pemuda 60-70 Surabaya 60271 Indonesia Tel. 62 31 535 2788 Fax. 62 31 546 1157



IMPORTANT US REGULATORY DISCLOSURES ON SUBJECT COMPANIES

This material was produced by Bahana Securities, solely for information purposes and for the use of the recipient. It is not to be reproduced under any circumstances and is not to be copied or made available to any person other than the recipient. It is distributed in the United States of America by Enclave Capital LLC. and elsewhere in the world by Bahana or an authorized affiliate of Bahana (such entities and any other entity, directly or indirectly, controlled by Bahana, the "Affiliates"). This document does not constitute an offer of, or an invitation by or on behalf of Bahana or its Affiliates or any other company to any person, to buy or sell any security. The information contained herein has been obtained from published information and other sources, which Bahana or its Affiliates consider to be reliable. None of Bahana or its Affiliates accepts any liability or responsibility whatsoever for the accuracy or completeness of any such information. All estimates, expressions of opinion and other subjective judgments contained herein are made as of the date of this document. Emerging securities markets may be subject to risks significantly higher than more established markets. In particular, the political and economic environment, company practices and market prices and volumes may be subject to significantly lower information quantity and quality. By accepting this document, you agree to be bound by all the foregoing provisions.

- 1. Bahana or its Affiliates may or may not have been beneficial owners of the securities mentioned in this report.
- 2. Bahana or its Affiliates may have or not managed or co-managed a public offering of the securities mentioned in the report in the past 12 months.
- 3. Bahana or its Affiliates may have or not received compensation for investment banking services from the issuer of these securities in the past 12 months and do not expect to receive compensation for investment banking services from the issuer of these securities within the next three months.
- 4. However, one or more of Bahana or its Affiliates may, from time to time, have a long or short position in any of the securities mentioned herein and may buy or sell those securities or options thereon either on their own account or on behalf of their clients.
- 5. As of the publication of this report Bahana does not make a market in the subject securities.
- 6. Bahana or its Affiliates may or may not, to the extent permitted by law, act upon or use the above material or the conclusions stated above or the research or analysis on which they are based before the material is published to recipients and from time to time provide investment banking, investment management or other services for or solicit to seek to obtain investment banking, or other securities business from, any entity referred to in this report.

Enclave Capital LLC. is distributing this document in the United States of America. Bahana Securities accepts responsibility for its contents. Any US customer wishing to effect transactions in any securities referred to herein or options thereon should do so only by contacting a representative of Enclave Capital LLC.